Meder Electronic

MK17 Series

Reed Sensors for SMD Mounting

DESCRIPTION

MK17 are magnetically operated Reed proximity switches for SMD mounting.

- Lead design 1: Flat, straight leads for PCB slot mounting.
- Lead design 2: Flat, bent SMD leads.
 Lead design 3:
 - J-lead.

The sensors are supplied taped & reeled according to IEC 286/part 3 suitable for auto-placement. The special features of this series are the small dimensions of only $12.5 \times 2.1 \times 2.1$ mm and the simple internal structure.

FEATURES

- Two operate sensitivities available
- Tape and Reel available
- J Lead available

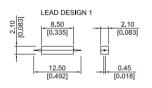


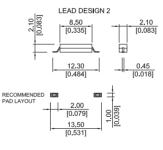
APPLICATIONS

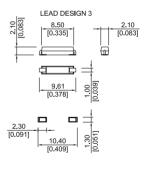
- Electronic PCB's where all components are surface mounted
- Excellent for low power operations
- No external power required for sensor operation
- Telecommunication applications Hook switch in mobile and hard-wired phones
- Switching element in microphones

DIMENSIONS

All dimensions in mm [inches]







ORDER INFORMATION

SENSITIVITY
CLASSPULL IN
AT RANGEB10 - 15C15 - 20

Part Number Example

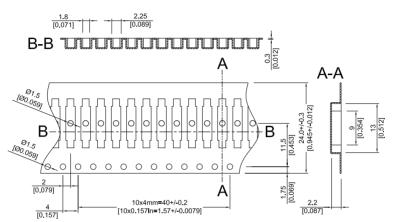
MK17 - B - 1

B is the magnetic sensitivity1 is the lead design

SERIES	MAGNETIC SENSITIVITY	LEAD DESIGN
MK17 -	Χ-	х
OPTIONS	B, C	1,2

Reed Sensors for SMD Mounting

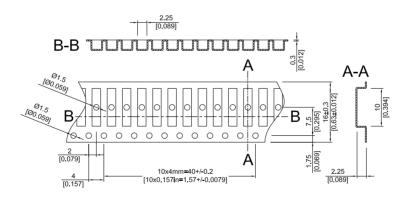
TAPE & REEL



(LEAD DESIGN 1 & 2)

TAPE & REEL

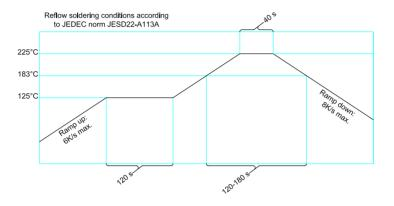
(LEAD DESIGN 3)



MK17 Series

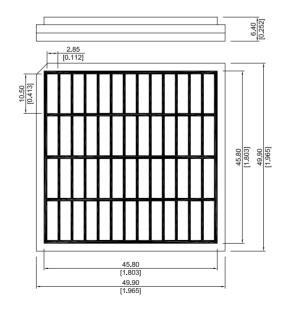
Reed Sensors for SMD Mounting

SOLDERING INFORMATION





(J-LEAD OPTION ONLY)



Reed Sensors for SMD Mounting

CONTACT DATA

All data at 20 °C	Contact Form>	Form A					
Contact Ratings	Conditions	Min.	Тур.	Max.	Units		
Contact Rating	Any DC combination of V & A not to exceed their individual max.'s			10	W		
Switching Voltage	DC or peak AC			170	V		
Switching Current	DC or peak AC			0.5	А		
Carry Current	DC or peak AC			0.5	А		
Static Contact Resistance	w/ 0.5V & 10mA			200	mΩ		
Dynamic Contact Resistance	Measured w/ 0.5V & 50mA 1.5 ms after closure			250	mΩ		
Insulation Resistance across Contacts	100 Volts applied	10 ⁹			Ω		
Breakdown Voltage across Contacts	Volatge applied for 60 sec. min.	210			VDC		
Operate Time, incl. Bounce	Measured w/ 100% overdrive			0.6	ms		
Reset Time	Measured w/ no coil suppression			0.1	ms		
Capacitance	@ 10kHz across contact		0.2		pF		
Contact Operation *							
Must Operate Condition	Steady state field	10		20	AT		
Must Reset Condition	Steady state field	4		18	AT		
Environmental Data							
Shock Resistance	1/2 sine wave duration 11ms			30	g		
Vibration Resistance	From 10 - 2000 Hz			20	g		
Ambient Temperature	10 °C/ minute max. allowable	-40		130	٥C		
Storage Temperature	10 °C/ minute max. allowable	-50		130	٥C		
Soldering Temperature	5 sec. dwell			260	٥C		
Please note: The indicated electrical data are maximum values and can vary downwards when using a more							

sensitive switch.

* These ranges refer to the uncut / unmodified Reed Switches described in our Reed Switch section. Consult factory if more detail is required.

www.willow.co.uk